

Corporate Presentation September 2021

Agenda

Global Tile Industry

Indian Tile Industry

Kajaria Ceramics – overview

Financials

Shareholding Pattern



Production Trend for Top Ten Countries

(Million Sq.m)

				((
	CY15	CY16	CY17	CY18	CY19		
CHINA	5970	6495	6400	5683	5187		
INDIA	850	955	1080	1145	1266 🗕		
BRAZIL	986	871	867	872	909		
VIETNAM	440	485	560	602	560		
SPAIN	440	492	530	530	510		
ITALY	395	416	422	416	401		
IRAN	300	340	373	383	398		
INDONESIA	370	360	307	383	347		
EGYPT	230	250	300	300	300		
TURKEY	320	330	355	335	296		
TAL WORLD PRODUCTION	12530	13322	13627	13157	12673		

- After many years, global production witnessed de-growth of 3.7% over CY 2018 mainly due to fall in China's production.
- India has shown a positive growth of 10.6% (mainly due to surge in exports) over the previous year.

Kajaria

Consumption Trend for Top Ten Countries

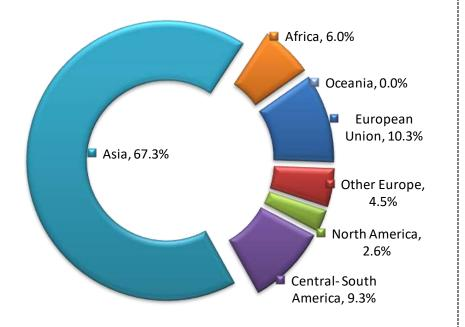
					(Milli	on Sq.m)	
		CY15	CY16	CY17	CY18	CY19	
*0	CHINA	4885	5475	5498	4840	4424	36%
۲	INDIA	763	785	760	750	780 —>	6%
\diamond	BRAZIL	927	789	765	775	802	
Φ	VIETNAM	400	412	580	542	467	
	INDONESIA	357	369	336	450	413	
	USA	254	274	284	289	273	
٥	EGYPT	192	215	252	236	239	
۲	MAXICO	218	235	242	236	238	
	RUSSIA	234	174	194	209	200	
۲	IRAN	190	169	170	240	200	
TOTAL V	WORLD CONSUMPTION	12378	13069	13340	12902	12375	

- In line with production, global consumption was also down by 4.1% over CY 2018, mainly due to fall in China's consumption, which fell by 8.6% in CY 2019 over the previous year.
- India's consumption was increased by 4% as compared to the previous year.

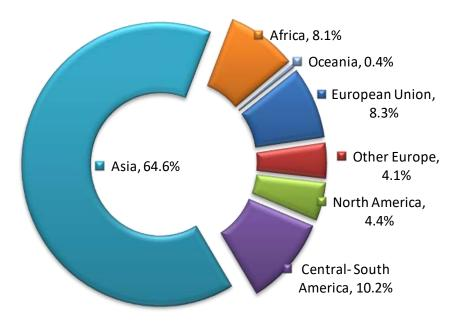
Kajar

World Production & Consumption (CY19)

Production



Consumption





Indian Tile Industry

- Indian tile production is 1,266 million sq. mtr. as of CY2019 increased by 11% over previous year.
- Indian tile consumption is 780 million sq. mtr. as of CY 2019 –increased by 30 million over previous year.
- However, export has grown from 274 MSM in CY 2018 to 360 MSM in CY 2019.
- Industry size is estimated to be Rs. 30,000 crore as of FY21. Out of this, domestic consumption is ~Rs 18,000 crore and exports constitutes ~ Rs 12,000 crore.
- National brands contribute 45% of industry.



Kajaria Ceramics - Overview

'Kajaria' is the largest manufacturer of ceramic/vitrified tiles in India and the 8th largest in the world. It has an annual manufacturing capacity of 70.40 million sq. meters presently, distributed across eight tile plants - one at Sikandrabad (UP), one at Gailpur (Rajasthan), one at Malootana (Rajasthan), three at Morbi (Gujarat) and one in Vijaywada and one at Srikalahasti (Andhra Pradesh).



Our Journey – No 1 Ceramic Tile Company in India and 8th Largest in world

- Started production in Aug 1988 at Sikandrabad (UP) with 1 MSM p.a.
- Current Capacity 8.40 MSM p.a. of glazed vitrified tiles.
- Commissioned 2nd plant in March 1998 at Gailpur (Rajasthan) with a capacity of 6 MSM p.a.
 Current Capacity is 34.30 MSM p.a. of ceramic wall and floor tiles and glazed vitrified tiles.

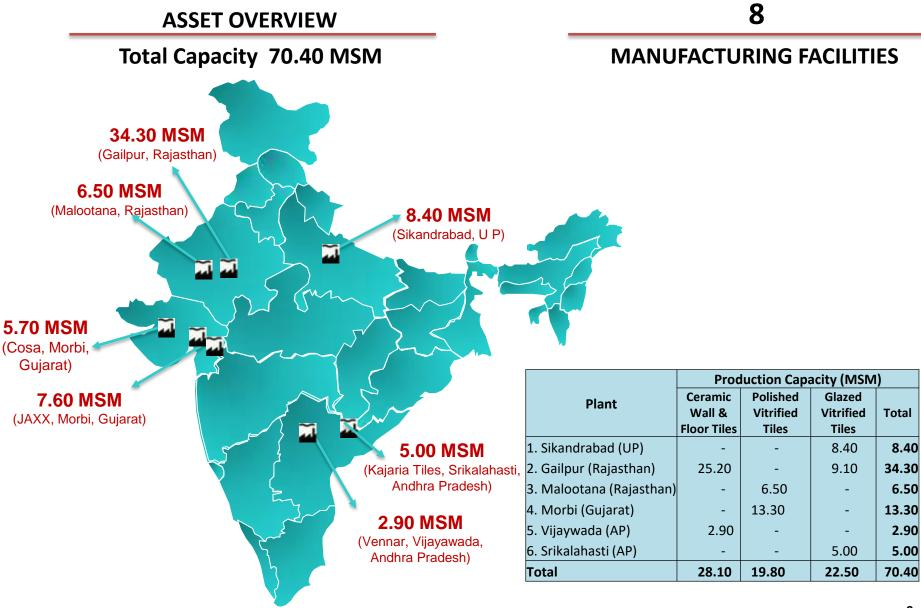
Subsidiaries - Tiles:

- > 2012: JAXX (87.37% stake), Morbi, Gujarat : 7.60 MSM p.a. polished vitrified tiles.
- 2012: Vennar (51% stake), Vijayawada, Andhra Pradesh : 2.90 MSM p.a. ceramic wall & floor tiles.
- > 2012: Cosa (51% stake), Morbi, Gujarat: 5.70 MSM p.a. of polished vitrified tiles.
- Commissioned 3rd plant in Jan 2016 at Malootana (Rajasthan) with a capacity of 6.50 MSM p.a. of polished vitrified tiles.

Commissioned 4th Plant in Sep 2019 at Srikalahasti (Andhra Pradesh) with a capacity of 5 MSM p.a. of glazed vitrified tiles.



Geographical Spread of the Production Capacity



Tile Manufacturing Facilities – Own Plants




Gailpur, Rajasthan



Sikandrabad, UP



Malootana, Rajasthan



Srikalahasti, AP

10



Tile Manufacturing Facilities – Subsidiaries Plants





Jaxx I, Gujarat

Jaxx II, Gujarat



Cosa, Gujarat

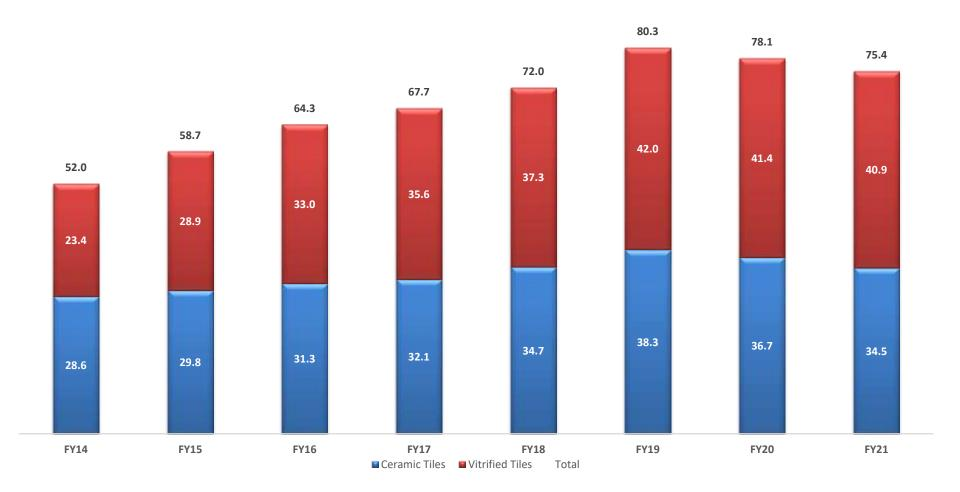


Vennar, Andhra Pradesh

11

Kajaria

Tile sales growth (msm per annum)



Kajaria

<u>A. Gailpur Plant (Rajasthan)</u>

The company is adding 4.20 msm of floor tiles capacity at its Gailpur location. The same is expected to be completed by March 2022. Estimated cost for this expansion is Rs. 60 crore approx.

B. Srikalahasti Plant (Andhra Pradesh)

The company's subsidiary KTPL is adding a capacity of 3.80 msm of value added tiles. The same is expected to be completed by March 2022. Estimated cost for this expansion is Rs. 110 crore approx.

<u>C. Jaxx Plant, Morbi (Gujarat)</u>

Adding 4.40 new capacity at the same site for an approximate cost of Rs 80 crore. This expansion is expected to be completed by March 2022.



Our Brand Ambassador Akshay Kumar

INDIA'S NO. 1 TILE COMPANY





DESH KI MITTI SE BANI TILES SE DESH KO BANATE HAI



Advertisement - Focused and Strategic







Kajaria

15

Airport Branding More than 30 Airports Pan INDIA









Branding In Cricket Stadium





Experience Centers Across India





Distribution Network : Strong and loyal dealers all over the country



1600 + Operative Dealers



19

Tiles display at dealers' showrooms







Diversification – Bathware

Kajaria Bathware is a subsidiary of Kajaria Ceramics Ltd, with 85% stake and remaining 15% stake owned by Aravali Investment Holdings, Mauritius, a wholly-owned subsidiary of WestBridge Crossover Fund, LLC.



Sanitaryware : The plant is situated in Morbi (Gujarat) with production capacity of 7.50 lac pcs p.a.

'Kerovit' Brand Ambassador **Anushka Sharma**







Faucet: This facility is situated at Gailpur (Rajasthan) with production capacity of 1.00 million pcs p.a.

Manufacturing Facilities – Bathware Plants



Sanitaryware, Gujarat

Faucet Plant, Rajasthan



Diversification – Plywood & Laminates

Kajaria Plywood Pvt. Ltd - a subsidiary company offering wood panel products under the brand of Kajaria PLY



PLYWOOD: This product is manufactured using selective hardwood species (incl. Gurjan) along with Glued Core Protection technology in both BWP & MR grades.



BLOCKBOARD: This product comes with pinewood construction and hardwood veneers along with Glued Core Protection technology in both BWP & MR grades.



FLUSH DOOR: This product is available in both Pinewood & Hardwood construction and comes with unmatchable industry-first warranty coverage.

'Kajaria Ply' Brand Ambassador **Ranveer Singh**



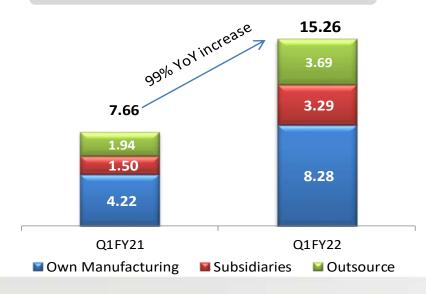


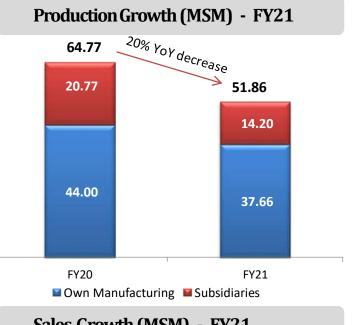
23

Volume Data (tiles) – Quarterly and Yearly

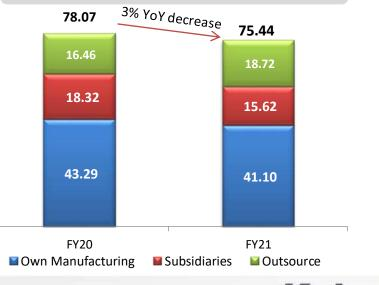


Sales Growth (MSM) - Q1 FY22







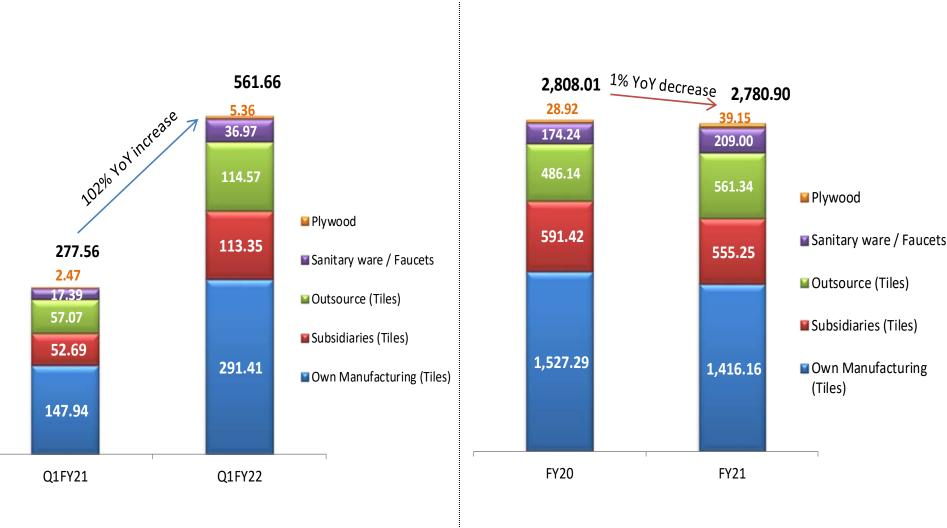


24

Kajaria

Revenue Growth – Quarterly and Yearly

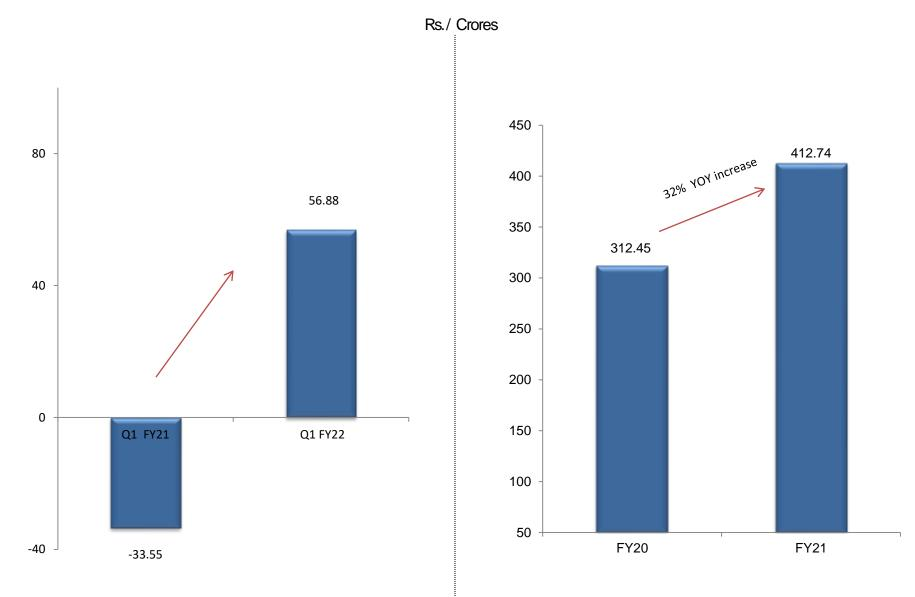
Rs./ Crores



25

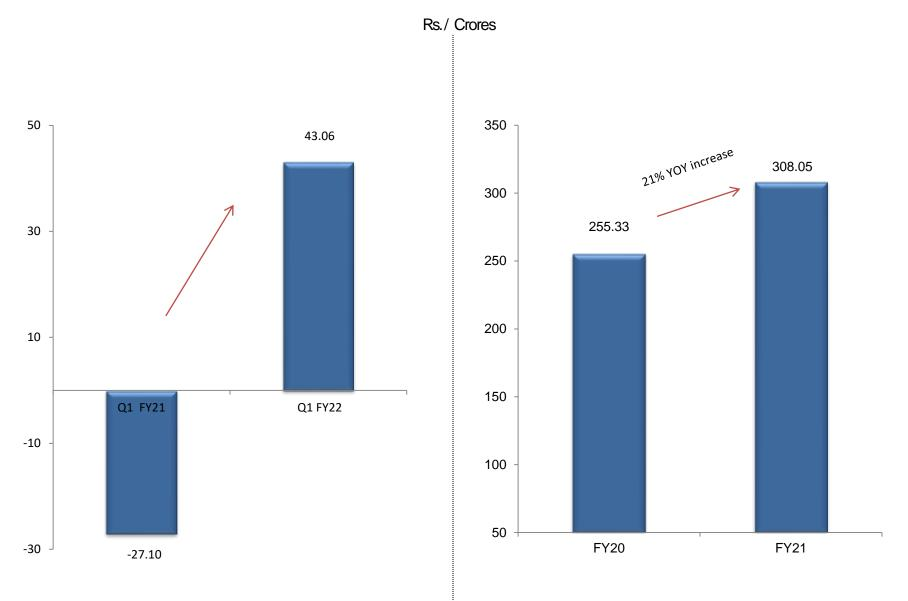
Kajaria

PBT – Quarterly and Yearly



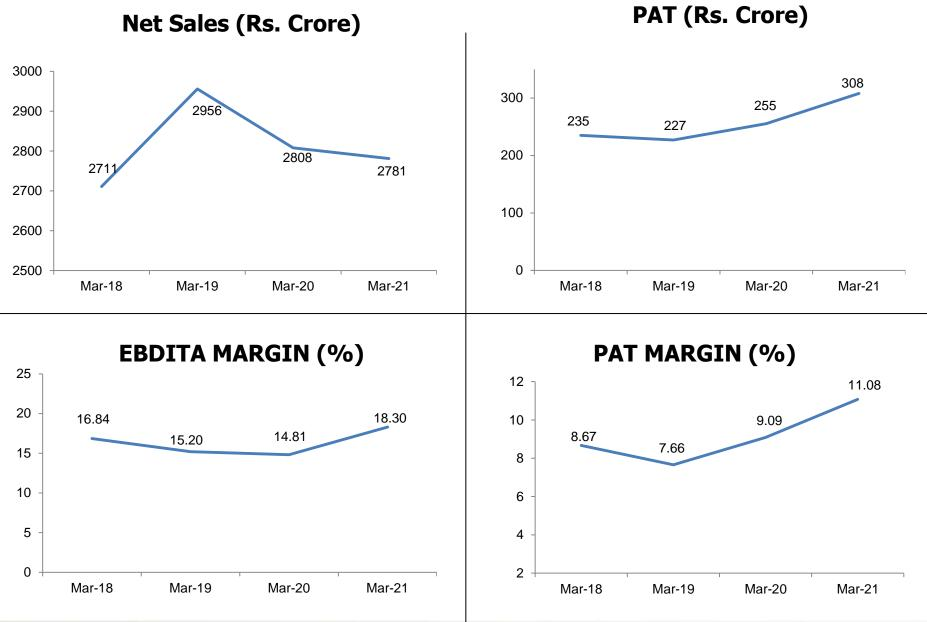
²⁶ Kajaria

PAT – Quarterly and Yearly



²⁷ Kajaria

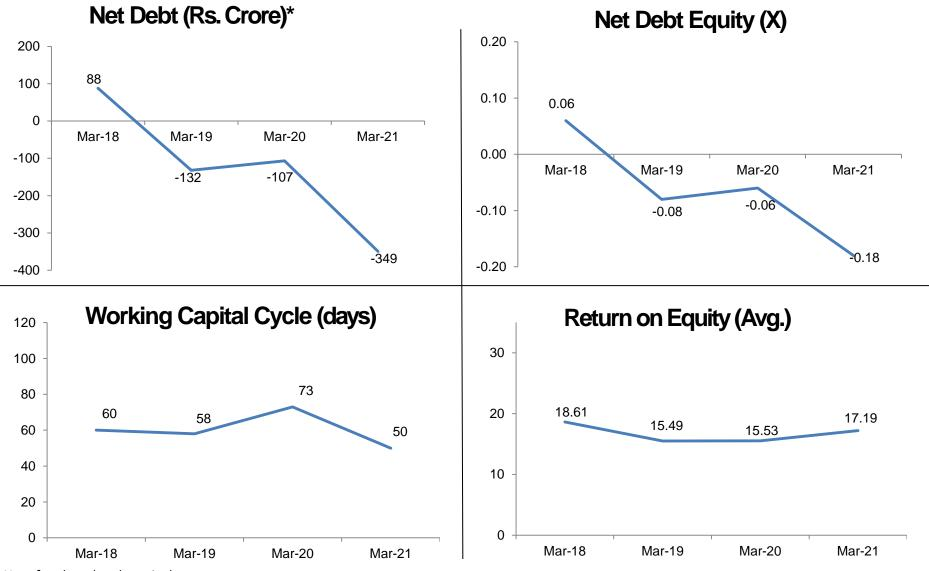
Historical Data



Kajaria

28

Historical Data



* Net of cash and cash equivalents

Working capital days' excludes capex creditors and cash & Bank balance and not comparable with previous periods due to GST. For calculation of Mar-21 working capital cycle, sales of only Q2, Q3 and Q4 FY21 has been considered.



Financial Highlights

(Rs in Crore)

	Q1 FY22		Q1 FY21		FY21		FY20		Growth over FY 20	
	Standalone	Consolidated	Standalone	Consolidated	Standalone	Consolidated	Standalone	Consolidated	Standalone	Consolidated
Net Sales	499.67	561.66	257.53	277.56	2523.18	2780.90	2571.80	2808.01	-2%	-1%
EBITDA	69.49	80.42	9.41	-7.57	432.96	508.82	376.15	415.90	15%	22%
EBITDA MARGIN	13.91%	14.32%	3.65%	-2.73%	17.16%	18.30%	14.63%	14.81%		
Depreciation	18.17	26.52	17.02	25.22	73.91	106.67	78.85	108.09	-6%	-1%
Other Income	12.88	6.00	9.76	2.62	51.57	21.30	50.56	24.15	2%	-12%
Interest	1.34	3.02	1.41	3.38	5.05	10.71	8.53	19.51	-41%	-45%
Exceptional Items - loss (gain)										
Profit Before Tax	62.86	56.88	0.74	-33.55	405.57	412.74	339.33	312.45	20%	32%
Tax Expense	16.12	15.42	0.19	-0.61	103.82	103.84	60.53	58.92	72%	76%
Minority Interest		-1.60		-5.84		0.85		-1.80		
Profit After Tax	46.74	43.06	0.55	-27.10	301.75	308.05	278.80	255.33	8%	21%
Cash Profit	64.91	69.58	17.57	-1.88	375.66	414.72	357.65	363.42	5%	14%
Equity Share Capital	15.92	15.92	15.90	15.90	15.91	15.91	15.90	15.90		
EPS (Basic) (Rs.)	2.94	2.71	0.03	-1.70	18.98	19.37	17.54	16.06	8%	21%



Shareholding Pattern Value Creation *Equity Shares Outstanding – 159.16 millions* Market capitalization As on 30th Jun. 2021 15.11% 10 Year CAGR 39010 Rs. Public / Others 14701 0.46% NRI's Cr. 47.54% Rs. **556** 36.89% Cr. FIs /FPIS / Mutual Funds 31 March, 2011 31 March 2021 Kajaria

31

Kajaria Ceramics is the largest manufacturer of ceramic/vitrified tiles in India and the 8th largest in the world. It has an annual capacity of 70.40 mn. sq. meters presently, distributed across eight plants - one at Sikandrabad in Uttar Pradesh, one at Gailpur and one at Malootana in Rajasthan, three at Morbi in Gujarat and one at Vijaywada and one at Srikalahasti in Andhra Pradesh.

For further information, please visit <u>www.kajariaceramics.com</u> or contact:

Mr. Sanjeev Agarwal, CFO +91 11 26946409 (Board), +91 11 41064110 (Direct) Email: <u>sanjeev@kajariaceramics.com</u> Mrs. Pallavi Bhalla, DGM Investor Relations +91 11 26946409 (Board), +91 11 40946552 (Direct) Email: pallavibhalla@kajariaceramics.com

Disclaimer: Certain Statements in this document may be forward-looking within the meaning of applicable laws and regulations. And actual results might differ substantially from those expressed or implied. Such statements are subject to certain risks and uncertainties like regulatory changes, local political or economic developments, technological risks, and many other factors could cause our actual results to differ. Kajaria Ceramics Limited will not be in any way responsible for any action taken based on such statements.

